

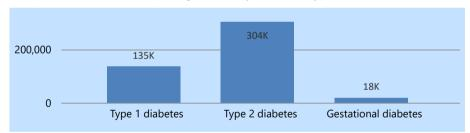
## **INSULIN THERAPY**

## As at 30 September 2023

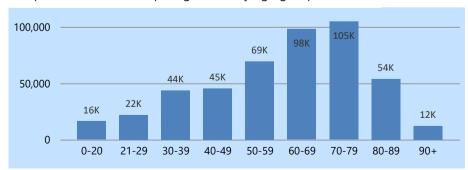
There were 465,152 people with diabetes registered with the NDSS who require insulin therapy. This was 32% of all people with diabetes

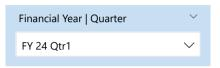
Diabetes Type	Requiring Insulin	% of Total	% of Diabetes Type
Type 1 diabetes	135,423	29%	100 %
Type 2 diabetes	304,180	65%	24 %
Gestational diabetes	18,246	4%	41 %
Other diabetes	7,303	2%	63 %
Total	465,152	100%	32 %

People with diabetes requiring insulin by diabetes type



People with diabetes requiring insulin by age group





Over the last 12 months, an additional 8,452 people with type 2 diabetes commenced insulin therapy

7,303 people with "other" diabetes require insulin therapy (63%)

65% of all people requiring insulin therapy had type 2 diabetes and 29% had type 1 diabetes

304,180 people with type 2 diabetes require insulin therapy

8,854 people requiring insulin therapy were aged 15 years or under

16,328 people requiring insulin therapy were aged 20 years or under

268,569 people requiring insulin therapy were aged 60 years or older

